

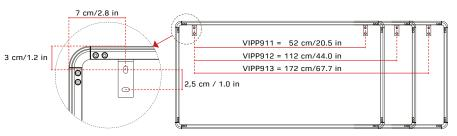
## **INSTALLATION GUIDE**

HORISONTALLY

### VIPP911/912/913

MIRROR

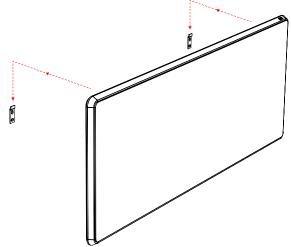
Please use correct wall anchors and screws matching both the weight of the mirror and the wall type. The total weight of each mirror type is listed below:



WEIGHT

VIPP911: 7,5 kg/16.5 lbs VIPP912: 13,5 kg/29,8 lbs VIPP913: 20 kg/44 lbs

Drill holes for the mounting brackets. Mount the brackets with anchors and screws. Adjust the height of the brackets with a spirit level. Place the mirror against the wall and slide it downwards until the mirror frame locks properly onto both brackets. If you can pull the mirror outwards without detaching it from the brackets, the mounting is complete and durable.



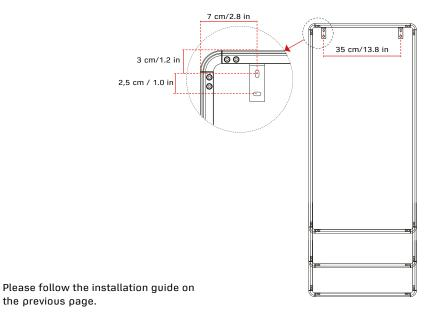
## **INSTALLATION GUIDE**

VERTICALLY

#### VIPP911/912/913

MIRROR

Please use correct wall anchors and screws matching both the weight of the mirror and the wall type.



## **CARE INSTRUCTIONS**

# POWDER-COATED SURFACES

Keep powder-coated surfaces clean and dry. Use a lint-free cleaning cloth or a soft brush with warm water and a mild detergent.

## TIPS FOR STAINS

Grease stains: Use alcohol or glass cleaner to remove grease stains. Then follow the quide for maintenance above.

Lime stains on the black (rough) surface: Use a mild descaler suitable for painted surfaces. Use a lint-free cleaning cloth. Rinse with clean water and finally wipe with a dry cloth.

## **GLASS SURFACES**

Use a lint-free cleaning cloth with spray based glass cleaner.